Columbia Gas. of Kentucky

A NiSource Company

P.O. Box 14241 Lexington, KY 40512-4241

RECEIVED

AUG 4 2014

PUBLIC SERVICE COMMISSION

Mr. Jeff Derouen Executive Director Kentucky Public Service Commission P. O. Box 615 Frankfort, KY 40602

August 4, 2014

RE: Case No. 2013-00167

Dear Mr. Derouen

Pursuant to your letter of request, Columbia Gas of Kentucky, Inc. hereby files its 2014 Annual Report on the Customer CHOICESM program. An electronic submission was attempted on August 1, but I have been advised that the report should be submitted by regular delivery. If you have any questions, please call me at (859) 288-0242. Thank you.

Sincerely,

/s/ Judy Cooper

Judy M. Cooper Director, Regulatory Affairs

Enclosures



Columbia Gas of Kentucky, Inc. Customer ChoiceSM Program Annual Report

2014



Columbia Gas of Kentucky, Inc. Customer ChoiceSM Program Annual Report Table of Contents

Introduction	2
Customer Concerns	2
Certified Marketers	ב ז
Marketer Rates	4
Number of Residential & Commercial Customers Enrolled	
Number of Customers Enrolled per Marketer	
Methods of Enrollment	10
Volumes Purchased by Marketers	11
Customer Participation by Volume	12

ł

Introduction

Columbia Gas of Kentucky's ("Columbia's") application requesting approval of its initial Customer Choice Program described an annual report to be filed with the Kentucky Public Service Commission ("Commission"). The initial pilot program began in 2000 and terminated on March 31, 2005. Columbia's new pilot Customer Choice Program became effective on April 1, 2005, and by subsequent Orders, the most recent dated December 31, 2013, was extended through March 31, 2017. This twelfth annual report will summarize the existing program and customer complaints.

The participating marketers are a combination of long term participants and new entrants during the past year in Columbia's CHOICE Program. The marketers provide numerous gas supply options. As of March 2014, Choice customers have saved (\$40,846,643). This savings is calculated as the amount paid by customers compared to the amount the customers would have paid if they had not opted to be supplied by a marketer in the first place. This is the grand total from the initial Choice program through March 31, 2014.

Customer Concerns

The Customer Contact Center received 2,661 calls from May 2013 through April 2014 from customers seeking information about the Customer Choice Program. The nature of the concerns of the customers are shown below.

Choice Information	2,253
Customer Exclusion	20
Marketer Complaint	26
Marketer Savings	294
Price to Compare	68
Send Brochure	0

Certified Marketers

Interstate Gas Supply, Inc. dba IGS Energy Vincent Parisi 6100 Emerald Parkway Dublin, Ohio 43016 800-280-4474

Constellation Energy Gas Choice, Inc. formerly MxEnergy.com, Inc. Chaitanya Parikh 1221 Lamar St., Ste.750 Houston, Texas 77010 800-785-4373

Stand Energy Corporation John M. Dosker 1071 Celestial Street, Suite 110 Cincinnati, Ohio 45202-1629 800-598-2046

Gateway Energy Services Corporation Joseph Waldman 400 Rella Blvd., Suite 300 Montebello, NY 10901 800-244-2275

Volunteer Energy Services, Inc. Richard A. Curnutte, Sr. 790 Windmiller Drive Pickerington, Ohio 43147 800-977-8374

U. S. Gas and Electric, Inc. d/b/a/ Kentucky Gas & Electric Michelle Mann 1309 U. S. Highway 127 South, Suite B #351 Frankfort, KY 40601 888-919-5943

Xoom Energy Michelle Harding 13850 Ballantyne Corp Place, Suite 150 Charlotte, NC 28277 Kentucky United Energy LLC Will Graham 730 East Main Street Frankfort, KY 40601 855-735-7304

CenterPoint Energy Services, Inc. Larry Kunckle 1111 Louisiana, 20th Floor Houston, Texas 77002 800-495-9880

Vista Energy Marketing, L.P. Eric Maberry 3200 Southwest Freeway Suite 2400 Houston, Texas 77027 888-508-4782

Rates Charged by Marketers

The following marketer rates are not identified by marketer name in order to avoid undue influence in a competitive market.

Marketer	Rates as of May 2013
A	\$ 7.99 per Mcf
•	\$ 8.99 per Mcf
	\$ 8.24 per Mcf
	\$ 7.29 per Mcf
	\$ 7.49 per Mcf
	\$ 6.99 per Mcf
	\$ 9.49 per Mcf
	\$ 7.24 per Mcf
	\$ 6.7340 per Mcf
	\$ 7.3740 per Mcf
	\$ 8.49 per Mcf
	\$ 4.99 per Mcf
	\$ 7.1240 per Mcf
	\$ 8.50 per Mcf
	\$ 6.74 per Mcf
	\$ 7.90 per Mcf
	\$ 7.74 per Mcf
	\$ 7.89 per Mcf
	\$ 6.49 per Mcf
	\$ 6.9740 per Mcf
	\$6.39 per Mcf
	\$5.49 per Mcf
	\$5.74 per Mcf
	\$6.24 per Mcf
	\$5.99 per Mcf
	\$5.59 per Mcf
	\$5.24 per Mcf
	\$4.74 per Mcf
	\$5.35 per Mcf
	\$6.8240 per Mcf
	\$5.85 per Mcf
	\$6.14 per Mcf
В	\$ 4.60 per Mcf
	\$ 5.2195 per Mcf
	\$ 5.1310 per Mcf
	\$ 8.69 per Mcf
	\$ 5.46 per Mcf
	\$ 6.79 per Mcf
1	\$ 5.13 per Mcf
	\$ 5.5256 per Mcf

•

.

\$ 4.99 per Mcf
\$ 6.43 per Mcf
\$ 4.49 per Mcf
\$ 7.49 per Mcf
\$ 5.90 per Mcf
\$ 5.39 per Mcf
\$ 5.09 per Mcf
\$ 6.49 per Mcf
\$ 5.59 per Mcf
\$ 5.85 per Mcf
\$ 6.99 per Mcf
\$ 5.52 per Mcf
\$ 5.99 per Mcf
\$ 4.90 per Mcf
\$ 6.19 per Mcf
\$ 4.19 per Mcf
\$ 6.95 per Mcf
\$ 5.29 per Mcf
\$ 6.59 per Mcf
\$ 7.99 per Mcf
 \$ 5.56 per Mcf

.

.

C	\$ 9.79 per Mcf
	\$ 9.59 per Mcf
	\$ 6.79 per Mcf
	\$ 6.99 per Mcf
	\$ 7.64 per Mcf
	\$ 6.89 per Mcf
	\$7.99 per Mcf
	\$7.89 per Mcf
	\$7.35 per Mcf
D	\$ 5.95 per Mcf
	\$ 7.44 per Mcf
E	\$ 6.2840 per Mcf
	\$ 6.1870 per Mcf
	\$6.99 per Mcf
	\$4.99 per Mcf
F	\$ 6.2990 per Mcf
	\$ 7.2910 per Mcf
	\$ 5.49 per Mcf
	\$ 6.21 per Mcf
	\$ 6.22 per Mcf
	\$5.81 per Mcf
	\$5.65 per Mcf
	\$6.3920 per Mcf
	\$7.2910 per Mcf
G	\$5.99 per Mcf
	\$6.34 per Mcf
	\$6.00 per Mcf
	\$5.89 per Mcf
	\$4.99 per Mcf
	\$7.09 per Mcf
	\$5.25 per Mcf
	\$7.83 per Mcf
	\$6.45 per Mcf
Н	\$6.6535 per Mcf
	\$6.28 per Mcf
I	\$8.99 per Mcf
	\$6.75 per Mcf
	\$3.99 per Mcf
	\$4.89 per Mcf
	\$6.59 per Mcf
	\$5.59 per Mcf
	\$7.15 per Mcf
	\$7.25 per Mcf
	\$7.99 per Mcf
J	\$5.49 per Mcf
	\$5.99 per Mcf

\$6.14 per Mcf	
\$6.29 per Mcf	
\$6.49 per Mcf	_

.

.

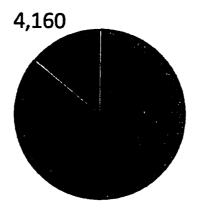
.

•

•

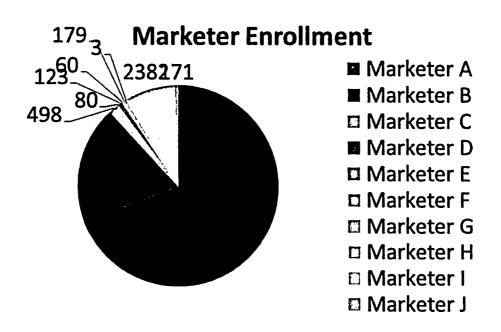


Residential & Commercial Customer Participation



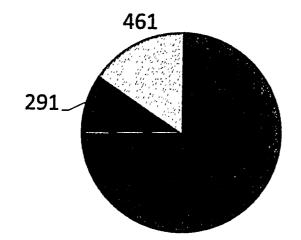
Residential
Commercial








Methods of Enrollment



TelephoneWrittenInternet



Total Volumes Purchased from Marketers by Participating Customers




1.

ResidentialCommercial



Percentage of Customer Participation by Volume



Columbia
Gas
Choice
Marketers

27.7 percent of total eligible throughput is being supplied by a Choice marketer.